



safe.inspiring.green.

GEOS\*

GEOS Industrial and Outdoor Enclosures Tough. Flexible. Safe.



High quality materials and an innovative design make the new GEOS series a universal solution and longlasting enclosure for indoor and outdoor applications.

The UV and weather resistance of the high-quality polycarbonate and the new and innovative "Drain Protect" seal system guarantee optimal protection against most environmental influences, as well as rain, cold and heat.

Even in tough conditions caused by aggressive atmospheres, oils, greases or mechanical stresses, you can rely on the GEOS enclosures and cabinets. Certifications for the most varied applications give the user confidence at all times.

GEOS   EMPTY ENCLOSURES + CABINETS		
Tough. Flexible. Safe	6-7	
GEOS   CABINETS NEW!		
Cabinets   Series		
GEOS   EMPTY ENCLOSURES		
Empty enclosures   Series	.24-25	
GEOS   SIZE COMPARISON		
Cabinets Empty enclosures		
COMPETENCES		
Certifications.  Services.  Protection against condensation.	29	
GEOS   PRODUCTS		
Cabinets  Empty enclosures  Equipment GEOS Universal  Equipment GEOS Cabinets  Equipment GEOS Empty enclosures  Equipment GEOS Mounting material	.50-52 .53-56 .57-59	NEW
Equipment General		
GEOS   TECHNICAL INFORMATION	C 1 60	
General terms and conditions		
Your support - Our product configurator	70	JEW





## **TOUGH**

UV and weather resistant

Corrosion resistant

Temperature resistant

Rugged

High impact resistance - IK 09

## **FLEXIBLE**

Enclosure variety

Variable internal fit-out

Easy processing

# SAFE

Drain protect seal system

Protection against dust, rain, snow, sprayed water

Air ventilation elements

Insulated protection

High protection rating IP66 / IP67



#### **GEOS Variety**

- 32 variants
- 3 base sizes
- 2 enclosure heights
- Cover and doors grey or transparent
- Different cover closure systems

#### **GEOS Applications**

- Water and utility water management
- Renewable energies
- Monitoring and access technology
- Agricultural operating facilities
- Traffic engineering
- Construction of control systems
- Electric mobility / infrastructure



























# ALL-ROUND PROTECTION THROUGH "DRAIN PROTECT"

- ← Lasting protection against moisture
- → High protection class IP 66 / IP 67



# PROTECTION AGAINST CONDENSATE WATER

- Preparation for BEL Air M40 ventilation elements
- → Protection class IP 65



#### SOLID PLASTIC ENCLOSURE

- Fast and easy machining with low weight
- Extremely durable:
   No corrosion after
   mechanical processing
- → Always protection class II
- → High impact resistance IK 09



#### SEVERAL MOUNTING OPTIONS

- ← Easy installation via keyhole mounting
- Mounting outside the sealing area
- → UL-compliant installation
- Installation of preassembled enclosure



#### OPTIONAL EXTERNAL FASTENING

- ← Installation of assembled enclosures
- → Available in 2 heights (10 mm or 40 mm)
- Distance from wall for optimum laying of cables
- ← Mast clamp mounting







#### **GEOS VARIANTS**

- - grey or transparent



# DIFFERENT CLOSURE SYSTEMS

- Choice between screw closure and quick-release closure or triangle-head screws
- → Doors with cam lock and pivoted lever



#### EXTREMELY FLEXIBLE

- ← Flexible use of the components
- ← Modular installation system
- → Toolfree and fast assembly



# OPTIMISED BOX DIMENSIONS

- Flexible assembly of the enclosures with flange plates and heavy-duty industrial plug-in connectors
- For universal use in different applications



#### **CUSTOMISED SOLUTIONS**

- $\leftarrow$  Drilling and milling
- Customised printing
- → Wiring
- → Testing
- ← Customised packaging








#### Robust enclosure design

- Solid design of box and cover / door
- High impact resistance (IK 09) despite the low enclosure weight



■ Robust design of enclosure



■ Solid design



#### Modular design system

- No machining required for the installation of windows
- Standard-type design
- Variants of doors and covers in grey or transparent
- **■** Flexible use of components
- Small stock keeping capacity required
- Can be extended easily
- Standardised external dimensions
- Identical approvals
- Universal use in various applications

#### Installation system

Tool-free and fast installation within the 25 mm grid

#### Mounting domes enable assembly flexibility

in box, cover, door

#### Quick-release closure - thread inserts

- ¼-rotation with defined end position
- Can be replaced easily





Standard-type




Can easily be replaced at any time



Without any restriction of technical properties

# FLEXIBLE



#### Installation system

- Functional installation system with mountingholder (1)
- Tool-free installation of mounting holder (2)
- Universally usable for assembly plates (3), standard rails (4) and carrying frame (8)

- Different installation heights possible in the mounting holder (5)
- Subsequent insertion of pre-assembled assembly plates or devices (6)

- Slide-in partition walls (7)
- Protective cover (9)



# SAFE












#### **GEOS Safety**

- Empty enclosures tested according to IEC 61439 with comprehensive certifications according to IEC 62208 UL 50 UL 50E CSA 22.2
- UV and corrosion resistant
- High impact resistance
- Protection against condensate water due to BEL Air M40 ventilation elements






#### GEOS "Drain protect" sealing principle

- Unique enclosure design with lasting protection against moisture ingress
- Diverts moisture, e.g. rain or snow, to the back of the enclosure
- Overlapping cover
- Drainage channels along the sides of the enclosure
- Elastomer seal
- Optimum protection of the seal against environmental influences
- Unrestricted use in the most varied environments
- Optimised for challenging outdoor applications







#### **GEOS Cabinets**

- Access to the interior space with standard locking system (3 mm - two-bit key)
- Optional alternative locking inserts available as accessories
- Doors are guided by frames to be solid
- Doors with wide opening angle > 180°
- Doors are rigidly mounted on the box
- No restrictions for the assembly of internal fittings
- Suitable for indoor and outdoor installation
- Optimised for rough outdoor applications

#### **GEOS Variety**

- 22 variants
- Horizontally or vertically format
- Transparent and grey doors
- 3 base sizes
- Up to 2 enclosure heights
- Locking system cam lock or pivoted lever
- Cabinets tested according to IEC 61439

#### **GEOS Safety**

■ Comprehensive certifications as per IEC 62208

UL 50\*

UL 50E\*

CSA 22.2\*

(\*Excluding SH types)























# FLEXIBLE



**Built-in modules protected against** contact

- Can be processed easily and quickly
- **Secured against tampering**
- Option to modify to small-scale distributors
- Modular design possible
- Tool-free installation

- Can easily be changed at any time
- Can be extended easily
- Easy mounting and dismantling also after installation
- Easy change of door fixation right/left by turning of the frame incl. door
- Easy dismantling of the door



#### Frame as basis for accessories

- Flexible use of enclosures
- Isolation of electrical equipment and user interface with protection against accidental contact
- Individual internal fit-out, e.g. with mounting plates, modules protected against contact, internal doors
- Installation of serial mounting devices, instruction and detection devices, measuring devices, displays, etc.

#### Frames for individual customisation

- No restriction due to accessories
- Flexible use of enclosures
- Application-optimised equipment of cabinets, e.g. with door retaining device, door contact, internal lighting, cable clips
- Easy and fast assembly
- No restrictions for the installation room







#### Cabinet door step

- It prevents the door from accidental slamming
- Fixation of the open door in two optional positions
- Can easily be mounted at any time

#### Door contact switch

- Integrated in the frame
- It does not require any space in the installation room
- Remote enquiry of opening state in sensitive installation environments

#### Internal lighting (LED)

- Integrated in the frame
- Easy to mount, pre-fabricated
- Shadow-free lighting of work area








#### Advantages - doors

- Can be opened quickly and easily and closed safely
- **■** Good operability of components
- No restrictions for the assembly of internal fittings
- Doors with wide opening angle > 180°
- Access to the interior space with stand ard locking system (3 mm - two-bit key)
- Alternative locking inserts available as accessories
- Doors are guided by frames to be solid





#### **GEOS Empty Enclosures**

- Tested according to IEC 61439
- Extensive certifications according to IEC 62208

UL 50

UL 50E

CSA 22.2

#### **GEOS Variety**

- 10 variants
- 3 base sizes
- 2 enclosure heights
- Grey or transparent cover
- Different cover closure systems























#### Cabinets



Width: 300 mm Height: 180 mm

Width: 300 mm Height: 226 mm

Width: 300 mm Width: 300 mm Height: 180 mm Height: 226 mm Width: 400 mm Height: 226 mm

GEOS-S 3030-18-to GEOS-S 3030-22-to Type: 711 433 01 Order-No.:

711 733 01

GEOS-S 3040-18-to 711 434 01

GEOS-S 3040-22-to/SH 721 734 01

GEOS-S 4050-22-to

711 745 01



Width: 300 mm Höhe: 180 mm Width: 300 mm Height: 226 mm Width: 300 mm Height: 180 mm Width: 300 mm Height: 226 mm Width: 400 mm Height: 226 mm

GEOS-S 3030-18-o Type: Order-No.: 710 433 01

GEOS-S 3030-22-o 710 733 01

GEOS-S 3040-18-o 710 434 01

GEOS-S 3040-22-o/SH 720 734 01

GEOS-S 4050-22-o

710 745 01

#### **GEOS 3030**

- Outside dimensions: 300 x 300 x 180 / 226 mm
- Installation height Interior: 152 / 198 mm
- Functional surface Cover: 234 x 234 mm
- Functional surface Side: 212 x 102 / 148 mm

#### **GEOS 3040**

- Outside dimensions: 300 x 400 x 180 / 226 mm
- Installation height Interior: 152 / 198 mm
- Functional surface Cover: 234 x 334 mm
- Functional surface Side: 212 x 102 / 148 mm 312 x 102 / 148 mm

#### **GEOS 4050**

- Outside dimensions: 400 x 500 x 226 mm
- Installation height Interior: 198 mm
- Functional surface Cover: 334 x 434 mm
- Functional surface Side: 312 x 148 mm 2 surfaces, each 181 x 148 mm

## **Empty Enclosures**



Width: 300 mm Height: 180 mm Width: 300 mm Height: 226 mm Width: 300 mm Height: 180 mm

Width: 300 mm Width: 400 mm Height: 226 mm Height: 226 mm

GEOS-L 3030-18-to GEOS-L 3030-22-to Type:

GEOS-L 3040-18-to GEOS-L 3040-22-to GEOS-L 4050-22-to

Order-No.:

701 433 01

701 733 01

701 434 01

701 734 01

701 745 01



Width: 300 mm Height: 180 mm Width: 300 mm Height: 226 mm Width: 300 mm Height: 180 mm Width: 300 mm Height: 226 mm

Width: 400 mm Height: 226 mm

Type: Order-No.: GEOS-L 3030-18-o GEOS-L 3030-22-o 700 433 01 700 733 01

GEOS-L 3040-18-o 700 434 01


GEOS-L 3040-22-o 700 734 01

GEOS-L 4050-22-o

700 745 01

#### **Enclosure height**

- Flexible assembly of the side walls with sealing elements for cable entry
- Optimised for installation of flange plate and heavy plug-in connectors
- Suitable for installing the BEL Air M40 ventilation elements to prevent condensate water



















#### Certifications

For certifications Spelsberg operates an in-house testing laboratory at its headquarters in Schalksmühle, Germany.

The laboratory and devices are not just VDE-certified, they are also UL-certified, thus enabling the necessary inspections for the international use of series products and special solutions to be conducted in-house.

Such a facility is especially important when developing customised solutions together with our customers. The aim is to help our customers make their products market ready as fast as possible.

The testing laboratory has state-of-the-art equipment and is continuously developed further.

UL and VDE conduct an annual audit as part of the Client Test Data Program to assure that work continues to be carried out at a consistently high standard.

- Impact testing UL Impact
- Impact testing IK Level
- Climatic chambers
- Dust protection testing
- Protection against water sprayed water testing
- UL and VDE certified
- Cover tensile testing



















#### **Services**

We are happy to develop individual solutions with our customers and offer a customisation service. That's how we create special, unique enclosures that stand out from the crowd.

Expressive designs, drilling and milling, wiring or packing. A plain, standard enclosure thus transforms into a distinctive one as required.

#### **Customisation service**

- Individual fastening points (ultrasonic welding)
- Through openings
- Thread drilling
- Engraving
- EMC coatings

#### **Print Service**

- Hot embossing
- Screen, pad, digital printing and laser marking
- Patterned films
- Membrane keyboards

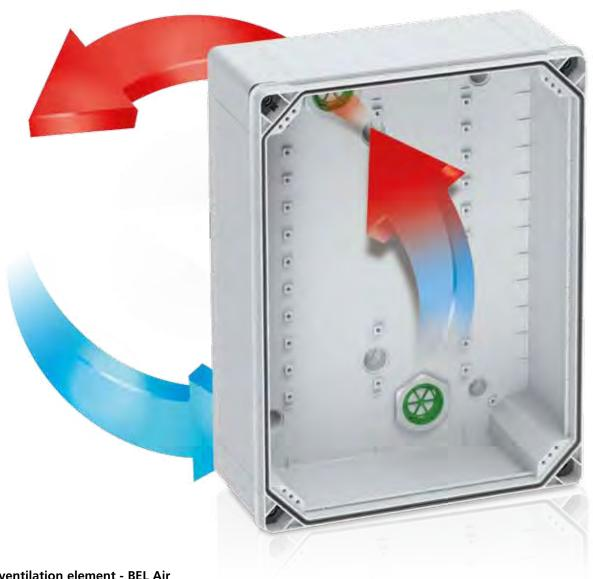
#### Assembly service

- Assembly
- Wiring
- Testing

#### **Packing service**

#### production-oriented

- loosely and separately packed
- ready-to-ship
  - -assembled goods
  - -shrink-wrapped and customer-specific labelling



The ventilation element - BEL Air

The BEL Air ventilation elements prevents condensation, while maintaining the high IP65 protection rating.

Any condensate occurring is transported out of the enclosure immediately via air exchange.

The continuous and high rate of air exchange allows the interior air to mix constantly with the environmental air and transports the moisture outwards.

Air exchange also takes place in environments with almost constant air humidity and temperature, as the air in the interior of the enclosure heats up, due to the components.

Due to the permanent pressure equalisation, all the enclosure parts, such as the seal, are relieved of pressure permanently. More information on the formation of condensate water on page 68 in this leaflet.



#### **Mounting options BEL Air 40**

- M32/40 knockouts in the enclosure bottom
- The wall clearance is suitable for installing BEL Air M40 ventilation elements
- Optional of mounting on the sidewalls of the enclosure

#### **Advantages**

- Prevention of condensation while maintaining the high IP 65 protection rating
- High air exchange rate
- 100% pressure equalisation
- 100% protection against foreign particles
- Maintenance-free

#### BEL Air M40

Recommended quantity of ventilation elements

■ GEOS 3030 1 Set = 2 pieces

■ GEOS 3040 1 Set = 2 pieces

■ GEOS 4050 2 Sets = 4 pieces

















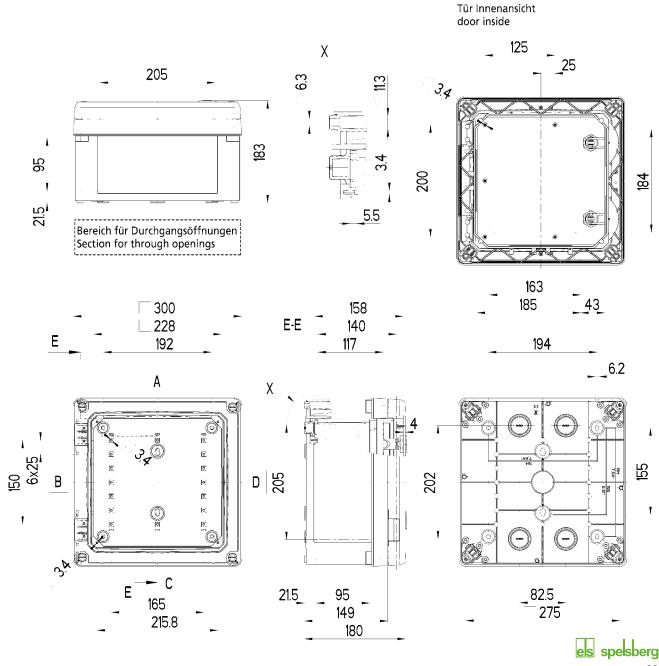
Cabinets

#### **GEOS-S 3030-18** 300 x 300 mm



Cabinet - Industrial Quality, suitable for installation in harsh environments and in exposed outside areas, box and frame: glass-fibre reinforced polycarbonate, grey, similar to RAL 7035, door: Polycarbonate. Door latch: sash fastener with 3mm double-bit insert (interchangeable) in accordance to DIN 43668

Description	Design	Height/mm	Order no.
GEOS-S 3030-18-o NEW	Door, grey	180	71043301
GEOS-S 3030-18-to NEW	Door, transparent	180	71143301



Cabinets

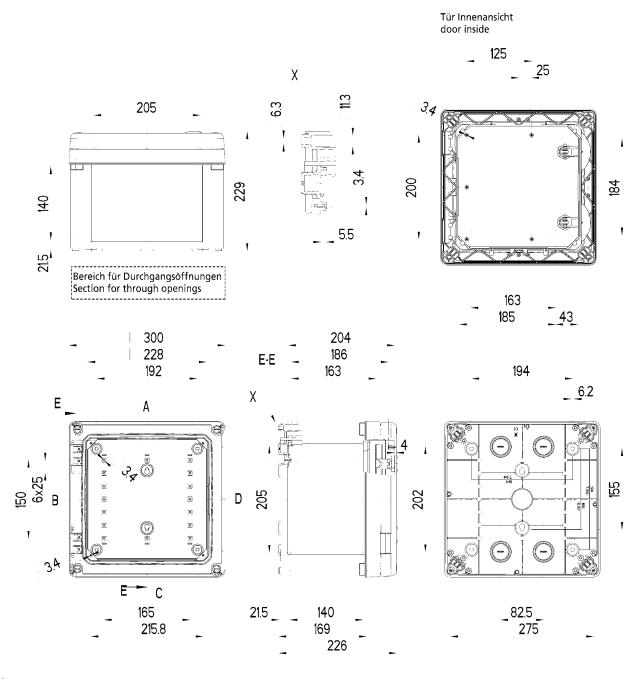
#### **GEOS-S 3030-22** 300 x 300 mm



Cabinet - Industrial Quality, suitable for installation in harsh environments and in exposed outside areas, box and frame: glass-fibre reinforced polycarbonate, grey, similar to RAL 7035, door: Polycarbonate.

Twist lock with 3mm double-bit insert (interchangeable) in accordance to DIN 43668

Description	Design	Height/mm	Order no.
GEOS-S 3030-22-o NEW	Door, grey	226	71073301
GEOS-S 3030-22-to NEW	Door, transparent	226	71173301



Cabinets

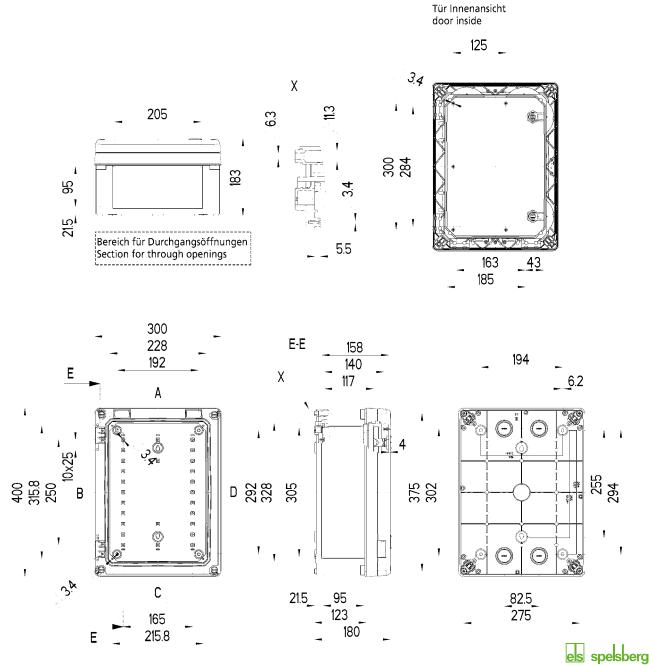
#### **GEOS-S 3040-18** 300 x 400 mm



Cabinet - Industrial Quality, suitable for installation in harsh environments and in exposed outside areas, box and frame: glass-fibre reinforced polycarbonate, grey, similar to RAL 7035, door: Polycarbonate.

Twist lock with 3mm double-bit insert (interchangeable) in accordance to DIN 43668

Description	Design	Height/mm	Order no.
GEOS-S 3040-18-o NEW	Door, grey	180	71043401
GEOS-S 3040-18-to NEW	Door, transparent	180	71143401



Cabinets

#### GEOS-S 3040-18/SH

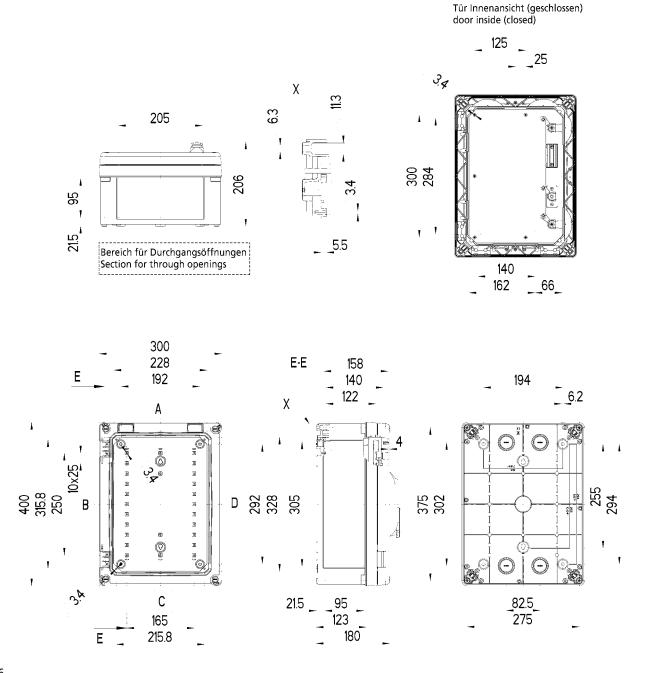
300 x 400 mm



Cabinet - Industrial Quality, suitable for installation in harsh environments and in exposed outside areas, box and frame: glass-fibre reinforced polycarbonate, grey, similar to RAL 7035, door: Polycarbonate.

Swivel lever for inserting profile-cylinders in accordance to DIN 18252

Description	Design	Height/mm	Order no.
GEOS-S 3040-18-o/SH NEW	Door, grey	180	72043401
GEOS-S 3040-18-to/SH NEW	Door, transparent	180	72143401



Cabinets

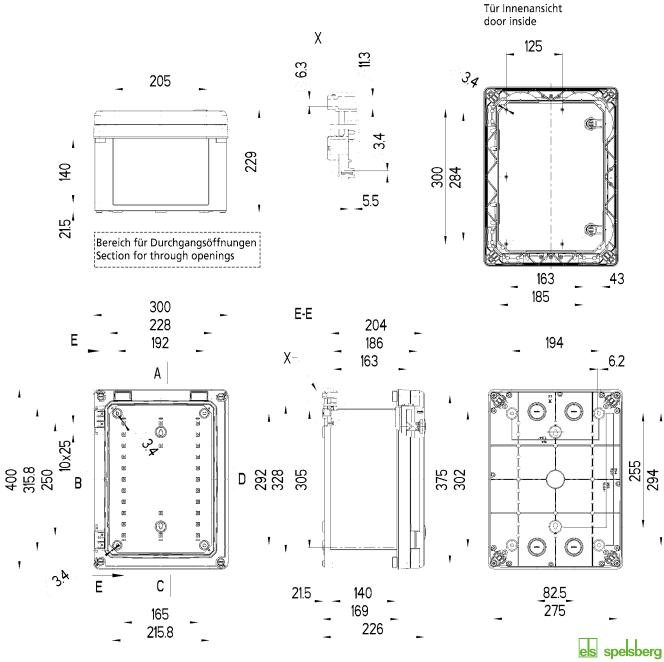
### **GEOS-S 3040-22** 300 x 400 mm



Cabinet - Industrial Quality, suitable for installation in harsh environments and in exposed outside areas, box and frame: glass-fibre reinforced polycarbonate, grey, similar to RAL 7035, door: Polycarbonate.

Twist lock with 3mm double-bit insert (interchangeable) in accordance to DIN 43668

Description	Design	Height/mm	Order no.
GEOS-S 3040-22-o NEW	Door, grey	226	71073401
GEOS-S 3040-22-to NEW	Door, transparent	226	71173401



Cabinets

### GEOS-S 3040-22/SH

300 x 400 mm

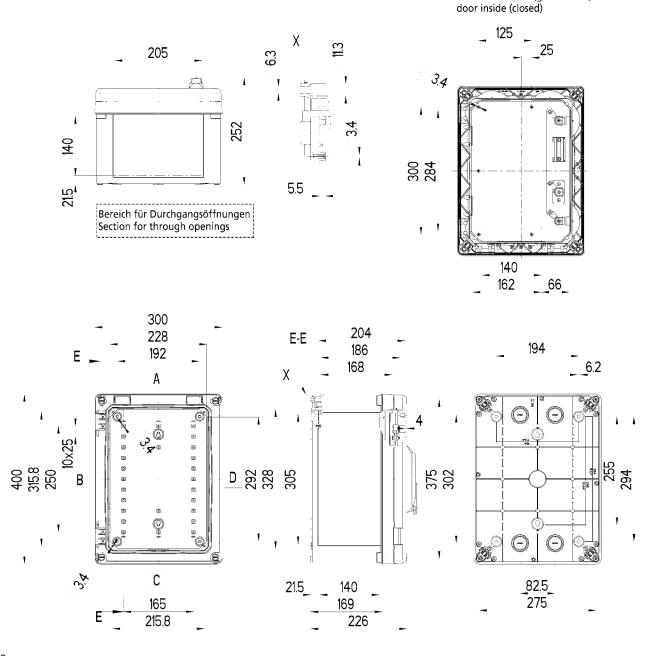
Tür Innenansicht (geschlossen)



Cabinet - Industrial Quality, suitable for installation in harsh environments and in exposed outside areas, box and frame: glass-fibre reinforced polycarbonate, grey, similar to RAL 7035, door: Polycarbonate.

Swivel lever for inserting profile-cylinders in accordance to DIN 18252

Description	Design	Height/mm	Order no.
GEOS-S 3040-22-o/SH NEW	Door, grey	226	72073401
GEOS-S 3040-22-to/SH NEW	Door, transparent	226	72173401



Cabinets

### **GEOS-S 4030-18** 400 x 300 mm

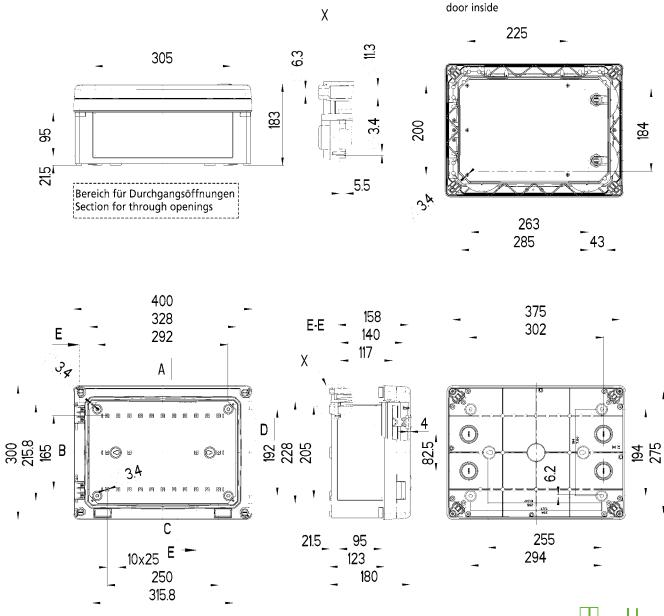


Cabinet - Industrial Quality, suitable for installation in harsh environments and in exposed outside areas, box and frame: glass-fibre reinforced polycarbonate, grey, similar to RAL 7035, door: Polycarbonate.

Twist lock with 3mm double-bit insert (interchangeable) in accordance to DIN 43668

Description	Design	Height/mm	Order no.
GEOS-S 4030-18-o NEW	Door, grey	180	71044301
GEOS-S 4030-18-to NEW	Door, transparent	180	71144301

Tür Innenansicht



Cabinets

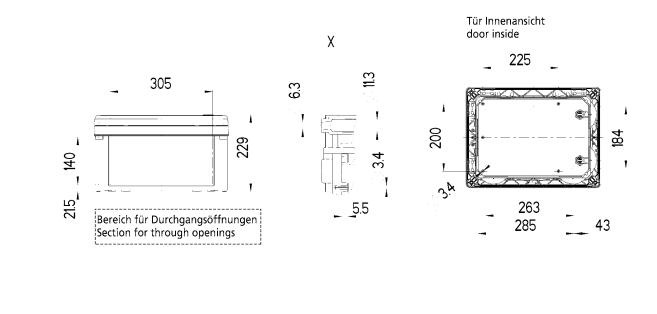
### **GEOS-S 4030-22** 400 x 300 mm

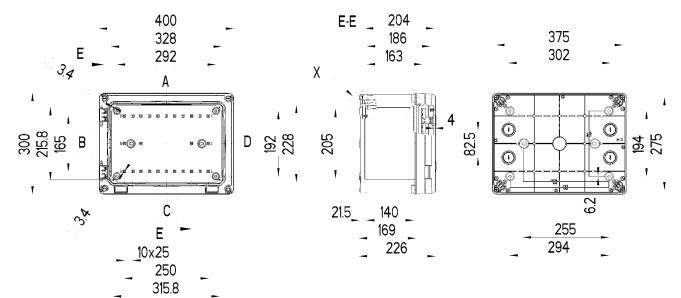


Cabinet - Industrial Quality, suitable for installation in harsh environments and in exposed outside areas, box and frame: glass-fibre reinforced polycarbonate, grey, similar to RAL 7035, door: Polycarbonate.

Twist lock with 3mm double-bit insert (interchangeable) in accordance to DIN 43668

Description	Design	Height/mm	Order no.
GEOS-S 4030-22-o NEW	Door, grey	226	71074301
GEOS-S 4030-22-to NEW	Door, transparent	226	71174301





Cabinets

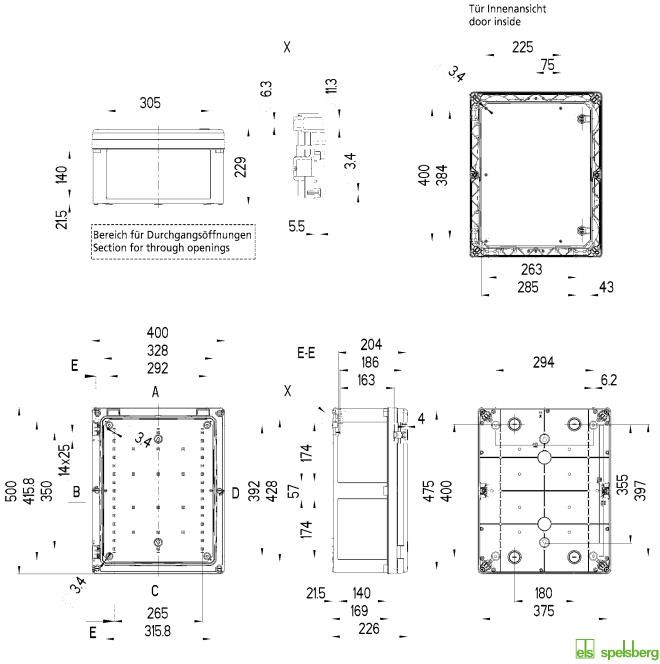
### **GEOS-S 4050-22** 400 x 500 mm



Cabinet - Industrial Quality, suitable for installation in harsh environments and in exposed outside areas, box and frame: glass-fibre reinforced polycarbonate, grey, similar to RAL 7035, door: Polycarbonate.

Twist lock with 3mm double-bit insert (interchangeable) in accordance to DIN 43668

Description	Design	Height/mm	Order no.
GEOS-S 4050-22-o NEW	Door, grey	226	71074501
GEOS-S 4050-22-to NEW	Door, transparent	226	71174501



Cabinets

### **GEOS-S 4050-22/SH**

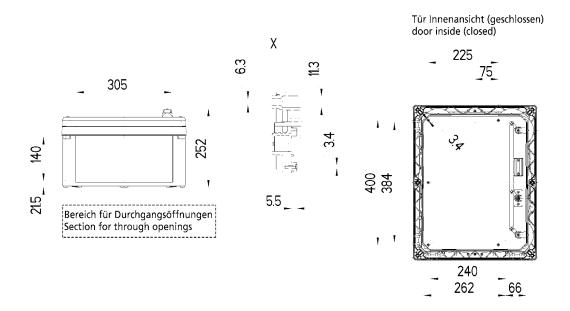
400 x 500 mm

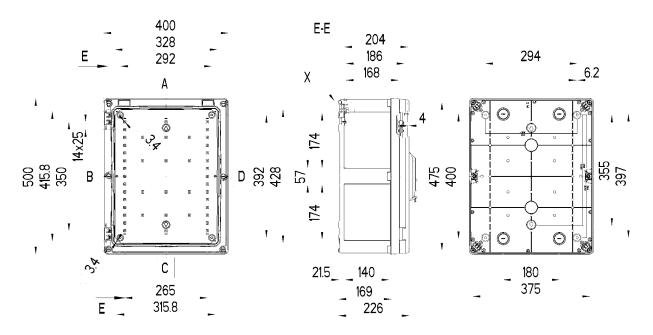


Cabinet - Industrial Quality, suitable for installation in harsh environments and in exposed outside areas, box and frame: glass-fibre reinforced polycarbonate, grey, similar to RAL 7035, door: Polycarbonate.

Swivel lever for holding profile-cylinders in accordance to DIN 18252

Description	Design	Height/mm	Order no.
GEOS-S 4050-22-o/SH NEW	Door, grey	226	72074501
GEOS-S 4050-22-to/SH NEW	Door, transparent	226	72174501





Cabinets

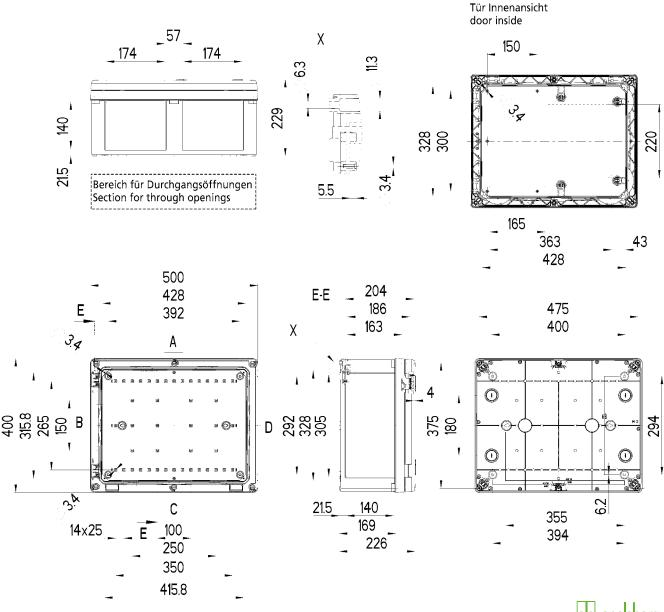
### **GEOS-S 5040-22** 500 x 400 mm



Cabinet - Industrial Quality, suitable for installation in harsh environments and in exposed outside areas, box and frame: glass-fibre reinforced polycarbonate, grey, similar to RAL 7035, door: Polycarbonate.

Twist lock with 3mm double-bit insert (interchangeable) in accordance to DIN 43668

Description	Design	Height/mm	Order no.
GEOS-S 5040-22-o NEW	Door, grey	226	71075401
GEOS-S 5040-22-to NEW	Door, transparent	226	71175401





# **EMPTY ENCLOSURE**

with grey cover



# **EMPTY ENCLOSURE**

with transparent cover



**Empty Enclosures** 

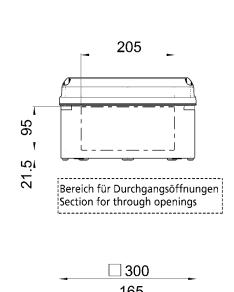
### GEOS-L 3030-18

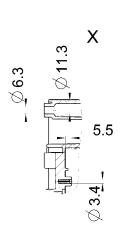
300 x 300 mm

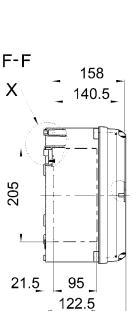


Empty enclosure - Industrial Quality -, suitable for installation in harsh environments and exposed outside areas, base: glass fibre reinforced polycarbonate, grey, similar to RAL 7035, cover: Polycarbonate

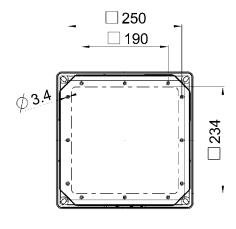
Description	Design	Height/mm	Order no.
GEOS-L 3030-18-o	Cover, grey	180	70043301
GEOS-L 3030-18-to	Cover, transparent	180	70143301

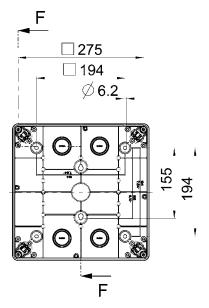


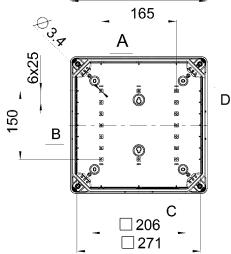




180







**Empty Enclosures** 

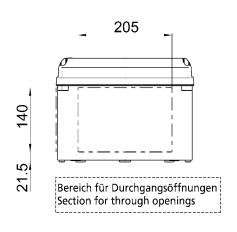
### **GEOS-L 3030-22**

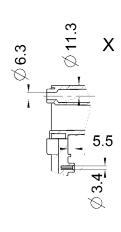
300 x 300 mm

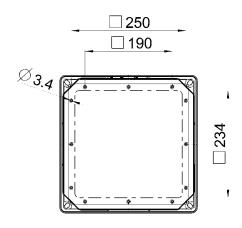


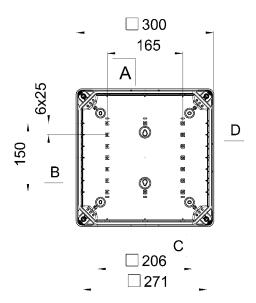
Empty enclosure - Industrial Quality -, suitable for installation in harsh environments and exposed outside areas, base: glass fibre reinforced polycarbonate, grey, similar to RAL 7035, cover: Polycarbonate

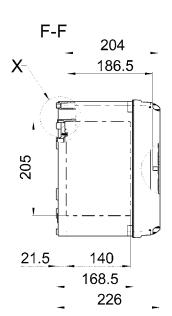
Description	Design	Height/mm	Order no.
GEOS-L 3030-22-o	Cover, grey	226	70073301
GEOS-L 3030-22-to	Cover, transparent	226	70173301

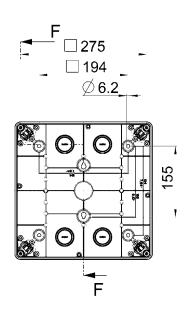












**Empty Enclosures** 

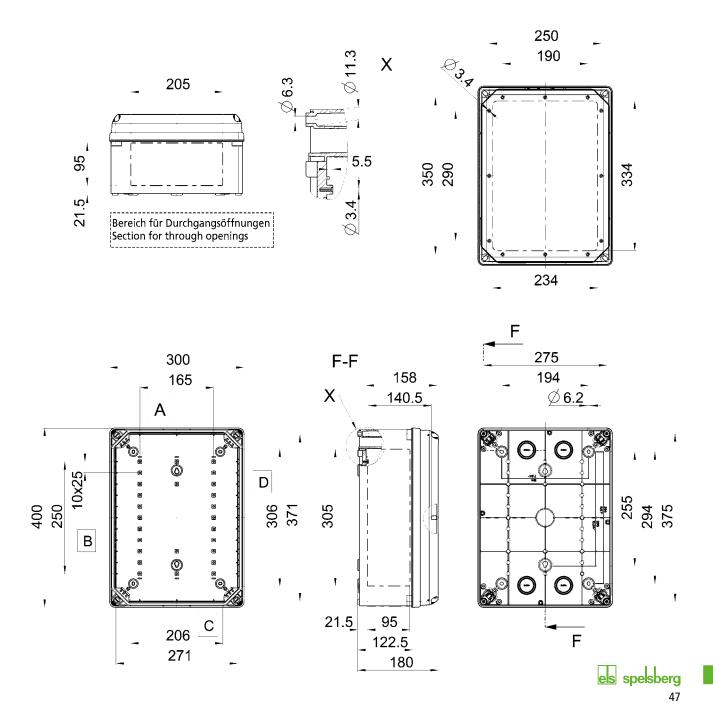
### **GEOS-L 3040-18**

300 x 400 mm



Empty enclosure - Industrial Quality -, suitable for installation in harsh environments and exposed outside areas, base: glass fibre reinforced polycarbonate, grey, similar to RAL 7035, cover: Polycarbonate

Description	Design	Height/mm	Order no.
GEOS-L 3040-18-o	Cover, grey	180	70043401
GEOS-L 3040-18-to	Cover, transparent	180	70143401



**Empty Enclosures** 

### **GEOS-L 3040-22**

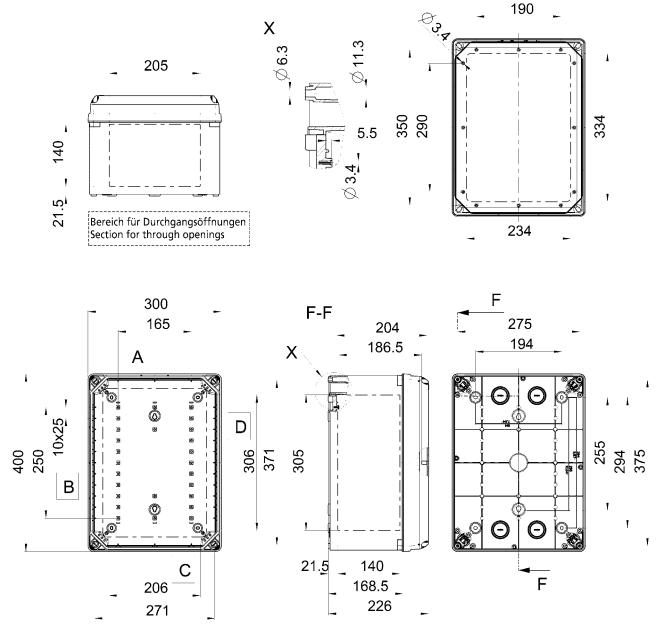
300 x 400 mm



Empty enclosure - Industrial Quality -, suitable for installation in harsh environments and exposed outside areas, base: glass fibre reinforced polycarbonate, grey, similar to RAL 7035, cover: Polycarbonate

Description	Design	Height/mm	Order no.
GEOS-L 3040-22-o	Cover, grey	226	70073401
GEOS-L 3040-22-to	Cover, transparent	226	70173401

250



**Empty Enclosures** 

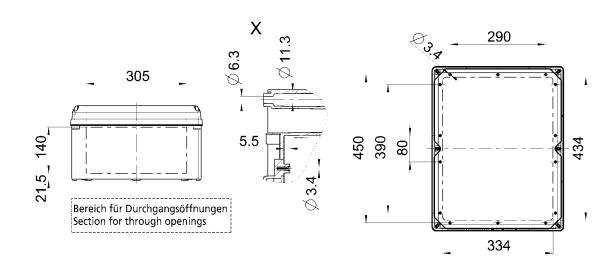
### **GEOS-L 4050-22**

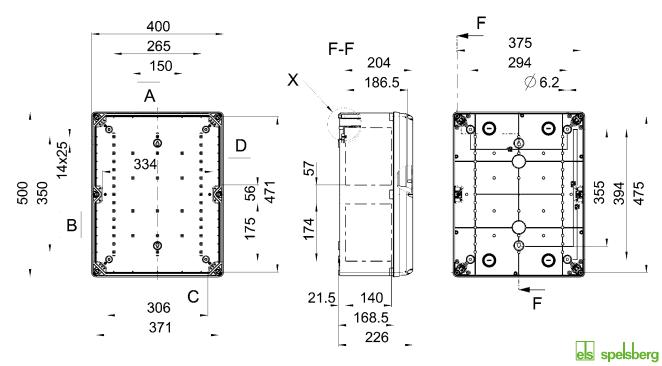
400 x 500 mm



Empty enclosure - Industrial Quality -, suitable for installation in harsh environments and exposed outside areas, base: glass fibre reinforced polycarbonate, grey, similar to RAL 7035, cover: Polycarbonate

Description	Design	Height/mm	Order no.
GEOS-L 4050-22-o	Cover, grey	226	70074501
GEOS-L 4050-22-to	Cover, transparent	226	70174501





GEOS universal accessories

## **Mounting holder 35/7.5**



Mounting holder set, for tool-free mounting of standard rails  $35 \times 7.5$  mm and mounting plates at various heights, set = 4 pcs.

Description	Order no.
<b>GEOS MH-18</b> GEOS-L 3030-18, GEOS-L 3040-18	72002201
<b>GEOS MH-22</b> GEOS-L 3030-22, GEOS-L 3040-22, GEOS-L 4050-22	72002301

### **Mounting holder 35/15**



Mounting holder set, for tool-free mounting of standard rails  $35 \times 15$  mm and assembly plates at various heights, set = 4 pieces

Description	Order no.
<b>GEOS MH-18 NS35/15 NEW</b> for GEOS-L/S 3030-18, GEOS-L/-S 3040-18, GEOS-S 4030-18	72002401
GEOS MH-22 NS35/15 NEW for GEOS-L/S 3030-22, GEOS-L/S 3040-22, GEOS-L/S 4050-22, GEOS-S 4030-22, GEOS-S 5040-22	72002501

### **Universal mounting holder**



Universal mounting holder set, for mounting of standard rail GEOS NS 35-200 to 400 at various heights, assembly plate and additional fittings, set = 4 pieces

Description	Order no.
<b>GEOS MHU-18</b> NEW for GEOS-L/S 3030-18, GEOS-L/S 3040-18, GEOS-S 4030-18	72002601
<b>GEOS MHU-22</b> NEW for GEOS-L/S 3030-22, GEOS-L/S 3040-22, GEOS-L/S 4050-22, GEOS-S 4030-22, GEOS-S 5040-22	72002701

#### Standard rail



Standard rail acc. to DIN EN 60715, 35 x 7.5 mm, incl. fixing screws, for bottom mounting, optional mounting with mounting holder at various heights possible

Description	Order no.
<b>GEOS NS35-250</b> for GEOS-L/S 3030, GEOS-L/S 3040, GEOS-S 4030, length 250 mm, height 7.5 mm	72003101
<b>GEOS NS35-350</b> for GEOS-L/S 3040, GEOS-L/S 4050, GEOS-S 5040, length 350 mm, height 7.5 mm	72003201
<b>GEOS NS35-450</b> for GEOS-L/S 4050, GEOS-S 5040, length 450 mm, height 7.5 mm	72003301
<b>GEOS NS35/15-250 NEW</b> for GEOS-L/S 3030, GEOS-L/S 3040, GEOS-S 4030, length 250 mm, height 15 mm	72003601
<b>GEOS NS35/15-350 NEW</b> for GEOS-L/S 3040, GEOS-L/S 4050, GEOS-S 5040, length 350 mm, height 15 mm	72003701
<b>GEOS NS35/15-450</b> NEW for GEOS-L/S 4050, GEOS-S 5040, length 450 mm, height 15 mm	72003801

GEOS universal accessories

### **Standard rail**



Standard rail in accordance to DIN EN 60715, width 35 mm at heights 7.5 and 15 mm, incl. fastening screws, for floor-mounting, GEOS 4050 (middle position), mounting using mounting holder in different heights not possible

Description	Order no.
GEOS NS35-327	72003401
NEW	72003901

## Universal mounting holder standard rail



Standard rail in accordance to DIN EN 60715, 35 mm wide, incl. fastening screws, for mounting on GEOS mounting holder MHU

Description	Order no.
<b>GEOS NS35-200</b> NEW for GEOS-L/S 3030, GEOS-L/S 3040, length 200 mm, height 7.5 mm	72008101
<b>GEOS NS35-300 NEW</b> for GEOS-L/S 3040, GEOS-L/S 4050, length 300 mm, height 7.5 mm	72008201
GEOS NS35-400 NEW for GEOS 4050, length 200 mm, height 7.5 mm	72008301

### **Carrying frame NS35**



Carrying frame with standard rails 35 mm, incl. fixing screws for floor mounting. Optional mounting by means of mounting brackets possible in various heights, non shock protection

Description	Order no.
<b>GEOS TGS 3040-2</b> 2 row, 12 distribution units, for mounting in GEOS-L 3040 empty enclosure	72006201
GEOS TGS 4050-3 3-row, 18 modules, standard rails 35 x 7.5 mm, for mounting in GEOS-L and S 4050	72006401
GEOS TGS 4050-2 2-row, 21 modules, standard rails 35 x 7.5 mm, for mounting in GEOS-L 4050 and GEOS-S 5040	72006501
GEOS TGS NS35/15 3040-2 NEW 2-row, 12 modules, standard rails 35 x 15 mm, for mounting in GEOS-L and S 3040	72007201
GEOS TGS NS35/15 4050-3 NEW  3-row, 18 modules, standard rails 35 x 15 mm, for mounting in GEOS-L and S 4050	72007401
GEOS TGS NS35/15 4050-2 NEW 2-row, 21 modules, standard rails 35 x 15 mm, for mounting in GEOS-L 4050 and GEOS-S 5040	72007301

GEOS universal accessories

## **Assembly plate insulating material**



Mounting plate made of insulating material, incl. fixing screws, for bottom mounting, optional mounting with mounting holder at various heights possible

Description	Dimensions/mm	Order no.
<b>GEOS MPI-3030</b> for GEOS-L/S 3030-18 to 22	250 x 250 x 5	72000301
<b>GEOS MPI-3040</b> for GEOS-L/S 3040-18 to 22, GEOS-S 4030-18 to 22	250 x 350 x 5	72000401
<b>GEOS MPI-4050</b> for GEOS-L/S 4050-22, GEOS-S 5040-22	350 x 450 x 5	72000501

## Assembly plate galvanized steel



Mounting plate made of galvanized steel, incl. fixing screws, for bottom mounting, optional mounting with mounting holder at various heights possible

Description	Dimensions/mm	Order no.
<b>GEOS MPS-3030</b> for GEOS-L/S 3030-18 to 22	250 x 250 x 2	72001301
<b>GEOS MPS-3040</b> for GEOS-L/S 3040-18 to 22, GEOS-S 4030-18 to 22	250 x 350 x 2	72001401
<b>GEOS MPS-4050</b> for GEOS-L/S 4050-22, GEOS-S 5040-22	350 x 450 x 2	72001501

GEOS cabinet accessories

## **Cabinet installation board frame**



Installation board made of insulating material for the frame of GEOS cabinets, incl. fixing screws, for individual use, e.g. for the installation of command and signalling devices, material thickness: 4 mm

Description	Dimensions/mm	Order no.
<b>GEOS-S EPR 3030 NEW</b> for GEOS-S 3030-18 to 22	231 x 231 x 4	72201301
<b>GEOS-S EPR 3040/4030 NEW</b> for GEOS-S 3040-18 to 22 and GEOS-S 4030-18 to 22	231 x 331 x 4	72201401
<b>GEOS-S EPR 4050/5040 NEW</b> for GEOS-S 4050-22 and GEOS-S 5040-22	331 x 431 x 4	72201501

### **Transparent cabinet installation board frame**



Installation board made of clear transparent polycarbonate for the frame of GEOS cabinets, incl. fixing screws, for individual use, e.g. to protect fixtures located in the cabinet while at the same time ensuring visibility, material thickness: 4 mm

Description	Dimensions/mm	Order no.
<b>GEOS-S EPR-t 3030 NEW</b> for GEOS-S 3030-18 to 22	231 x 231 x 4	72210301
<b>GEOS-S EPR-t 3040/4030 NEW</b> for GEOS-S 3040-18 to 22 and GEOS-S 4030-18 to 22	231 x 331 x 4	72210401
<b>GEOS-S EPR-t 4050/5040 NEW</b> for GEOS-S 4050-22 and GEOS-S 5040-22	331 x 431 x 4	72210501

## Cabinet accidental contact protection module



Contact protection modules for tool-free installation in the frame of GEOS cabinets, grey plastic similar to RAL 7035

Description	Order no.
<b>GEOS-S BSM 3030-9 NEW</b> for GEOS-S 3030-18 to 22, 9 TE, single-row	72208301
GEOS-S BSM 3030 NEW for GEOS-S 3030-18 to 22, smooth, without breakthroughs	72208401
<b>GEOS-S BSM 3040-9 NEW</b> for GEOS-S 3040-18 to 22, 9 TE, single-row	72208701
GEOS-S BSM 3040 NEW for GEOS-S 3040-18 to 22, smooth, without breakthroughs	72208801
GEOS-S BSM 4050-15 NEW for GEOS-S 4050-22, 15 TE, single-row, mounting on top/bottom end	72209101
GEOS-S BSM 4050-15/MIT NEW for GEOS-S 4050-22, 15 TE, single-row, mounting in middle	72209201
GEOS-S BSM 4050 NEW for GEOS-S 4050-22, smooth, without breakthroughs	72209301
GEOS-S BSM 3040-9/2 NEW for GEOS-S 3040-18 to 22, 18 TE, double-row. Set consisting of 2 x articles 72208701	72209701
GEOS-S BSM 4050-15/3 NEW for GEOS-S 4050-22, 45 TE, triple-row. Set consisting of 2 x articles 72209101 and 1 x article 72209201	72209801

GEOS cabinet accessories

### **Cabinet inner door**



Inner door made of insulating material for installation in GEOS cabinets, incl. fixing material and rotary twist lock, 3mm double bit, for individual use, e.g. for installation of displays, command and signalling devices, material thickness: 4 mm

Description	Order no.
GEOS-S IT 3030 NEW for GEOS-S 3030	72200301
GEOS-S IT 3040 NEW for GEOS-S 3040	72200401
GEOS-S IT 4030 NEW for GEOS-S 4030	72200501
GEOS-S IT 4050 NEW for GEOS-S 4050	72200601
GEOS-S IT 5040 NEW for GEOS-S 5040	72200701

### **Cabinet partition wall**



Partition wall made of insulating material for cabinets incl. carriers, to divide the enclosure

Description	Order no.
<b>GEOS-S TW 30-18 NEW</b> for GEOS-S 3030-18, GEOS-S 3040-18, GEOS-S 4030-18	72203201
<b>GEOS-S TW 30-22</b> NEW for GEOS-S 3030-22, GEOS-S 3040-22, GEOS-S 4030-22	72203301
<b>GEOS-S TW 40-18 NEW</b> for GEOS-S 3040-18, GEOS-S 4030-18	72203401
<b>GEOS-S TW 40-22 NEW</b> for GEOS-S 3040-22, GEOS-S 4030-22, GEOS-S 4050-22, GEOS-S 5040-22	72203501
<b>GEOS-S TW 50-22 NEW</b> for GEOS-S 4050-22, GEOS-S 5040-22	72203601

### **Cabinet installation board door**



Installation board made of insulating material for the door of GEOS cabinets, incl. fixing screws, for individual use, e.g. for installation of indicating elements and displays, material thickness: 4 mm

Description	Dimensions/mm	Order no.
<b>GEOS-S EPT 3030 NEW</b> for GEOS-S 3030-18 to 22	150 x 225 x 4	72202301
<b>GEOS-S EPT 3040 NEW</b> for GEOS-S 4030-18 to 22	150 x 325 x 4	72202401
<b>GEOS-S EPT 4030 NEW</b> for GEOS-S 4030-18 to 22	250 x 225 x 4	72202501
<b>GEOS-S EPT 4050 NEW</b> for GEOS-S 4050-22	250 x 425 x 4	72202601
<b>GEOS-S EPT 5040 NEW</b> for GEOS-S 5040-22	175 x 325 x 4	72202701

GEOS cabinet accessories

## **Cabinet door stop**



Door stop for fixing the open cabinet door in two possible positions

Description	Order no.
GEOS-S TFS NEW	72207001
for GEOS-S cabinets	

## **Cabinet twist lock set**



Twist lock set for installation in GEOS-S cabinets, set = 2 pieces

Description	Order no.
GEOS-S DRS-DB/5 NEW Double-bit 5 mm mandrel	72205101
GEOS-S DRS-VK/8 NEW Square 8 mm	72205201
GEOS-S DRS-DK/8 NEW Triangle 8 mm	72205301
GEOS-S DRS-KB NEW Toggle handle	72205401
GEOS-S DRS-SZ NEW Countersunk slot	72205501

### **Cabinet cover screws set**



Cabinet cover screws set

Description	Order no.
GEOS-S 3030 S NEW for cabinet GEOS-S 3030 as replacement need	72204001
GEOS-S 3040/4030 S NEW for cabinet GEOS-S 3040 and GEOS-S 4030 as replacement need	72204101
GEOS-S 4050/5040 S NEW for cabinet GEOS-S 4050 and GEOS-S 5040 as replacement need	72204201

## **Cabinet quick closing set**



Cabinet quick closing set

Description	Order no.
GEOS-S 3030 SV NEW for cabinet GEOS-S 3030 as replacement need	72204301
GEOS-S 3040/4030 SV NEW for cabinet GEOS-S 3040 and GEOS-S 4030 as replacement need	72204401
GEOS-S 4050/5040 SV NEW for cabinet GEOS-S 4050 and GEOS-S 5040 as replacement need	72204501

GEOS cabinet accessories

# Lock fittings



Profile-cylinders for GEOS-S cabinets with swivel lever

Description	Order no.
GEOS-S SGA-2 NEW in accordance to DIN 18252, 8 x 45° adjustable, with three keys, different locking	72206901
GEOS-S SGA-DB/3 NEW Double-bit 3 mm mandrel	72206001



GEOS empty enclosure accessories

## **Empty enclosure box installation board**



Installation board made of insulating material for empty enclosure, incl. fixing screws, for individual use, e.g. for installation of command and signalling devices, material thickness: 4 mm

Description	Dimensions/mm	Order no.
<b>GEOS-L EP-3030</b> for GEOS-L 3030-18 to 22	276 x 276 x 4	72101301
<b>GEOS-L EP-3040</b> for GEOS-L 3040-18 to 22	276 x 376 x 4	72101401
<b>GEOS-L EP-4050</b> for GEOS-L 4050-22	376 x 476 x 4	72101501

### Empty enclosure cover installation board



Installation board made of insulating material for mounting on the inside of the cover of empty enclosures, incl. fixing screws, for individual use, e.g. for the installation of command and signalling devices, material thickness: 4 mm

Description	Dimensions/mm	Order no.
<b>GEOS-L EPD-3030</b> for GEOS-L 3030-18 to 22	276 x 276 x 4	72101601
<b>GEOS-L EPD-3040</b> for GEOS-L 3040-18 to 22	276 x 376 x 4	72101701
<b>GEOS-L EPD-4050</b> for GEOS-L 4050-22	376 x 476 x 4	72101801

### Empty enclosure partition wall



Partition wall made of insulating material for empty enclosure incl. carriers, to divide the enclosure

Description	site of encl./mm	Order no.
<b>GEOS-L TW 30-18</b> for GEOS-L 3030-18, GEOS-L 3040-18	300	72103201
<b>GEOS-L TW 30-22</b> for GEOS-L 3030-22, GEOS-L 3040-22	300	72103301
<b>GEOS-L TW 40-18</b> for GEOS-L 3040-18	400	72103401
<b>GEOS-L TW 40-22</b> for GEOS-L 3040-22, GEOS-L 4050-22	400	72103501
<b>GEOS-L TW 50-22</b> for GEOS-L 4050-22	500	72103601

GEOS empty enclosure accessories

## **Empty enclosure contact protection cover**



Protective cover for rail-mounted devices, incl. fixing screws, for mounting in GEOS-L empty enclosure

Description	Order no.
<b>GEOS-L BSA 3030-1</b> 1-row, 12 distribution units, for mounting in GEOS-L 3030 empty enclosure	72105101
<b>GEOS-L BSA 3040-1</b> 1-row, 18 distribution units, for mounting in GEOS-L 3040 empty enclosure	72105301
<b>GEOS-L BSA 3040-2</b> 2 row, 24 modules, for mounting in GEOS-L 3040 empty enclosure	72105201
<b>GEOS-L BSA 4050-2</b> 2 row, 42 modules, for mounting in GEOS-L 4050 empty enclosure	72105501
<b>GEOS-L BSA 4050-3</b> 3 row, 54 modules, for mounting in GEOS-L 4050 empty enclosure	72105401

### **High level mounting holder**



Mounting holder set, for tool-free mounting of standard rails  $35 \times 7.5$  mm and assembly plates at various heights, additional top position for mounting rail-mounted devices in conjunction with hinged windows in the cover of empty enclosures, set = 4 pieces

Description	Order no.
<b>GEOS-L MHH-18 NEW</b> for GEOS-L 3030-18, GEOS-L 3040-18	72102201
<b>GEOS-L MHH-22 NEW</b> for GEOS-L 3030-22, GEOS-L 3040-22, GEOS-L 4050-22	72102301

### **Empty enclosure cover retainer**



Cover retainer made of stainless steel with fastening screws, mountable retroactively

Description	Order no.
GEOS-L DVS NEW	72103701
For cover locks with GEOS empty enclosures,	
prevents cover from falling down unintentionally, set = 2 pieces	

#### **Empty enclosure cover screws set**



Empty enclosure cover screws set

Description	Order no.
<b>GEOS-L DS</b> for empty enclosure GEOS-L 3030/3040 as replacement need	72104001
<b>GEOS-L 4050 DS</b> for empty enclosure GEOS-L 4050 as replacement need	72104101

GEOS empty enclosure accessories

# Empty enclosure quick closing set



Empty enclosure quick closing set

Description	Order no.
<b>GEOS-L SV</b> for empty enclosure GEOS-L 3030/3040 as replacement need	72104201
<b>GEOS-L 4050 SV</b> for empty enclosure GEOS-L 4050 as replacement need	72104301

## **Empty enclosure cover special head screws set**



Cover screws set with safety function for GEOS-L empty enclosure, 8mm triangular headform

Description	Order no.
<b>GEOS-L DS/DK</b> NEW for empty enclosure GEOS-L 3030/3040 as replacement need	72104401
GEOS-L 4050 DS/DK NEW for empty enclosure GEOS-L 4050 as replacement need	72104501



GEOS fastening material accessories

# **External fixing lugs**



Plastic external fixing lugs, possible mounting angle of  $0^{\circ}$ ,  $45^{\circ}$  or  $90^{\circ}$ , black, set = 4 pcs.

Description	Order no.
GEOS ABL-10 Wall distance 10 mm	72002001
GEOS ABL-40 Wall distance 40 mm	72002101

### Stainless steel external fixing lugs



External fixing lug set made of V4A stainless steel, mounting possible at an angle of  $0^{\circ}$  or  $90^{\circ}$ , set = 4 pieces

Description	Order no.
GEOS ABL-10/ES NEW Wall distance 10 mm	72007501
GEOS ABL-40/ES NEW Wall distance 40 mm	72007601

### **Mast clamp set**



Mast clamp set made of hot-dip galvanized steel, set = 2 pieces

Description	Order no.
<b>GEOS MSS-30</b> mounting on the 300mm enclosure side	72005001
<b>GEOS MSS-40</b> mounting on the 400mm enclosure side	72005101
GEOS MSS-50 mounting on the 500mm enclosure side	72005201

### **Screw clamp set**



Screw clamp set made of stainless steel V2A, in conjunction with mast clamp set GEOS MSS, set = 2 pieces

Description	Order no.
SRS 60-90 for mast diameters from 60 to 90mm	72004001
SRS 90-150 for mast diameters from 90 to 150mm	72004101
SRS 150-210 for mast diameters from 150 to 210mm	72004201

GEOS fastening material accessories

# Design plate



Design plate made of V2A stainless steel, 1 piece

Description	Order no.
<b>GEOS DP-3030</b> for covering the rear side of GEOS 3030 enclosure when using the GEOS MSS mast clamp set	72013001
GEOS DP-3040 for covering the rear side of GEOS 3040 enclosure when using the GEOS MSS mast clamp set	72013101
GEOS DP-4050 for covering the rear side of GEOS 4050 enclosure when using the GEOS MSS mast clamp set	72013201



GEOS general accessories

## **Ventilation element set**



BEL Air ventilation element set, for preventing condensation build-up in enclosures, for vertical installation in enclosure walls and GFL combi flanges with corresponding knock-outs, at least two ventilation elements are required per enclosure

Description	Order no.
BEL Air M40	26344001
M40, set = 2 pcs., air exchange rate: 30 l / day / set	

## Cable gland, grey



Cable gland with strain relief, long thread, M\_ x 1.5 mm, with lock nut, polyamide, grey

Description	Sealing area/mm	Thread lenght/mm	Order no.
KVR M12 LG-MGM	2 - 6.5	12	22941201
KVR M16 LG-MGM	4 - 10.0	12	22941601
KVR M20 LG-MGM	6 - 12.0	15	22942001
KVR M25 LG-MGM	9 - 16	15	22942501
KVR M32 LG-MGM	11 - 21.0	15	22943201
KVR M40 LG-MGM	16 - 28.0	18	22944001
KVR M50 LG-MGM	21 - 34.5	18	22945001

## Cable gland, black



Cable gland with strain relief, long thread, M\_ x 1.5 mm, with lock nut, polyamide, black

Description	Sealing area/mm	Thread lenght/mm	Order no.
KVR M12 LG-MGM/sw	2 - 6.5	12	22901201
KVR M16 LG-MGM/sw	4 - 10.0	12	22901601
KVR M20 LG-MGM/sw	6 - 12	15	22902001
KVR M25 LG-MGM/sw	9 - 16	15	22902501
KVR M32 LG-MGM/sw	11 - 21	15	22903201
KVR M40 LG-MGM/sw	16 - 28	18	22904001
KVR M50 LG-MGM/sw	21 - 34.5	18	22905001

GEOS general accessories

# Locknut, polyamide, grey



Lock nut for metric twist nipple and cable glands, polyamide

Description	Order no.
GMU PA M12 Thread M12x1.5	20841201
GMU PA M16 Thread M16x1.5	20841601
GMU PA M20 Thread M20x1.5	20842001
GMU PA M25 Thread M25x1.5	20842501
GMU PA M32 Thread M32x1.5	20843201
GMU PA M40 Thread M40x1.5	20844001
GMU PA M50 Thread M50x1.5	20845001
GMU PA M63 Thread M63x1.5	20846301

### **AK3 KS M50**



M50 combination cable gland for lateral connection of enclosures AK/AK-F 14/28/42/56/70 including Plus types as well as industrial and outdoor enclosures of the GEOS series

Description	Order no.
AK3 KS M50	73383001

### **Hole cutter**



Hole cutter

Description	Order no.
LFR	19599501
through opening: M16-32, drill hole: 16.5-32.5 mm	

### **Hole cutter**



Hole cutter for hand and column drilling machines, high-quality industrial design with carbide cutting plates for high cutting performance, with centre drill (exchangeable) and ejector spring

Description	Order no.
LFR M40	19540001
LFR M50	19550001
LFR M63	19563001

#### **OVERVIEW**

Ambient conditions and mechanical properties of the GEOS enclosure system.

	Enclosure empty	У	Enc	closure with fitti	ngs				
Ambient temperature Minimum value	Ambient temperature Maximum value	Ambient temperature Average value over 24 h	Ambient temperature Minimum value	Ambient temperature Maximum value	Ambient temperature Average value over 24 h	Max. relative humidity at 40 °C	Max. relative humidity at 25 °C (short-term)	Protection rating according to DIN EN 60529 / VDE 0470-1 <sup>1</sup> )	Shock-proof as per DIN EN 50102 / DE 0470 Part 100
-35°C	80°C	60°C	-25°C	40°C	35°C	50%	95%	IP66/IP67	IK09

Additional note: The specified temperatures may be limited by the installed devices.

1) When used with suitable connectors or cable screw couplings.

#### **OVERVIEW**

Properties of the materials used in the GEOS enclosure systems.

Material	Use in the products:	Weak acids	Strong acids	Weak bases	Strong bases	Alcohol	Petrol	Benzene	Mineral oil	Diesel	Ammonia, gaseous (DLG Focus Test)	Vegetable fats	Animal fats	Halogen-free	Free of heavy metals, PVC and silicone	Flammability according to DIN EN 60695 (VDE 0471) / UL94
Polycarbonate, glass-fibre reinforced	GEOS Enclosure	0	X	X	X	0	Ø	×	0	Ø	0	0	Ø	yes	yes	960°C / V-2 (5VA*)
Polycarbonate, transparent	GEOS Cover / Door transparent	0	X	X	X	Ø	Ø	X	0	Ø	0	0	0	yes	yes	850°C / V-2 (5VA*)
Polycarbonate,	GEOS Cover / Door grey	0	Х	Х	X	0	Ø	X	0	Ø	0	0	Ø	yes	yes	960°C / V-2 (5VA*)
Polyamide 6, glass fibre-reinforced	Screw fittings to IP 68, Cover screws	X	X	0	0	0	0	Ø	0	0	0	0	0	yes	yes	750°C / HB/V-2

#### O = resistant Ø = partially resistant X = not resistant

The materials used by Spelsberg were subjected to a weathering test according to DIN 53 387 (replaced by DIN EN ISO 4892-2), a 1000 hour test at the "State Examination Office" in Dortmund. The materials used in IQ products showed good result here. The material also passed the UV resistance test according to UL 746 C, without any limitations. When selecting the installation location, the climatic conditions and the occurrence of chemical influences should generally be examined in addition to the protection rating. Details of material properties and chemical resistance of the materials can be seen from the table, though these are simply guide values.

<sup>\* 5</sup> Inch (127 mm) Flame test according to UL 746 C (comparable with the requirements of UL 94, 5VA)

### **POWER LOSS DETAILS**

## for individually mounted GEOS enclosure

				ΔT= 10K	ΔT= 20K	ΔT= 30K	ΔT= 40K
Туре	Mounting	Inner dimensions	Enclosure height				
CEOC I / C 2020 40		200 200 452 5	50%	8,5	20,2	33,4	47,7
GEOS-L/-S 3030-18		290 x 290 x 152,5 mm	75%	6,9	16,4	27,2	38,9
5505145 2020 22		200 200 400 5	50%	10,5	24,9	41,2	59,0
GEOS-L/-S 3030-22		290 x 290 x 198,5 mm	75%	8,6	20,3	33,6	48,1
CEOC 1 / C 2040 40	Mark at	200 200 452 5	50%	11,3	26,8	44,4	63,5
GEOS-L/-S 3040-18	Vertical	290 x 390 x 152,5 mm	75%	8,9	21,0	34,8	49,7
CEOC 1 / C 2040 22	Horizontal	290 x 390 x 198,5 mm	50%	12,9	30,6	50,7	72,6
GEOS-L/-S 3040-22			75%	10,1	24,0	39,7	56,8
GEOS-L 3040-18	Mantial	200 200 152 5	50%	11,1	26,4	43,6	62,4
GEOS-S 4030-18	Vertical	290 x 390 x 152,5 mm	75%	9,4	22,3	37,0	52,9
GEOS-L 3040-22	Vertical	200 200 100 5	50%	12,7	30,0	49,8	71,2
GEOS-S 4030-22	vertical	290 x 390 x 198,5 mm	75%	10,8	25,5	42,2	60,3
CEOC 1 / C 40E0 22	Horizontal	200 400 400	50%	18,3	43,3	71,7	102,6
GEOS-L/-S 4050-22		390 x 490 x 198,5 mm	75%	14,5	34,2	56,7	81,1
GEOS-L 4050-22 GEOS-S 5040-22	V	200 400 400 5	50%	18,0	42,7	70,8	101,2
	Vertical	390 x 490 x 198,5 mm	75%	15,2	35,9	59,5	85,1

Permissible power loss Pper in watts per DIN VDE 0660-507 for individually-mounted empty installations with stipulated  $\Delta T$ . Power loss at 50% of the enclosure height and [75%] of the enclosure height.

#### **OUTDOOR INSTALLATION**

#### Installation in the open - damp and wet areas and rooms

#### **Basics**

In general when selecting components, the manufacturer's specifications as to the product properties act only as a guide for the user. These properties should always be viewed in the context of the relevant installation requirements such as the installation regulations according to DIN VDE 0100-ff. Depending on the local circumstances, additional protective measures may have to be taken by the user. The individual factors are described in greater detail below.

#### Protection against UV radiation

UV radiation can cause severe structural damage, even destruction, in a wide variety of plastics. Products made from the material polystyrene (PS) should therefore not be used outdoors. Spelsberg developed the IQ series products for this installation scenario. Materials used in these products have high resistance against UV radiation.

In weathering tests according to DIN 53-387 (replaced by DIN EN ISO 4892-2) these materials demonstrated good results. These materials passed the weathering tests according to UL 746 C also without any limitations.

#### There are many influencing factors in outdoor installations



UV radiation

Thermal radiation e.g. the sun

Chemical influences

Condensate water

Rain, Snow

#### Protection against high temperatures

Installed electrical appliances generate power loss during operation. The enclosures manufactured by Spelsberg are tested during the approval test for maximum power loss in the enclosure. Detailed tables on this topic are provided in the catalogue, taking into account the ambient temperature and type of installation.

Switchgear assemblies are designed for ambient temperatures of between -25 °C and +35 °C (24-hour average). A temporary increase in temperature to 40 °C is not a problem.

Even if, for example, iQ products from Spelsberg are suitable for temperatures of between -40 °C and +80 °C, the manufacturer's instructions and the requirements of the relevant product safety standards, such as line current, fault circuit breakers or fuses, should be checked when designing the enclosure.

Solar radiation or other heat sources can cause additional increases in the internal temperature which are not permitted and must therefore be avoided.

Reliable operation of electrical equipment will no longer be under certain circumstances.

According to DIN VDE 0100-520,522.1.2 cable and conductor systems, including accessories, may only be installed or moved under ambient temperatures which are within the limit values specified by the manufacturer or in the relevant product standard.

#### **Protection against chemical influences**

For installations in areas with increased levels of hazardous substances in the environment, the suitability may be correspondingly reduced. Information is available in the table "Material Characteristics". IQ products are resistant to mineral oil, vegetable fats and animal fats.



#### **OUTDOOR INSTALLATION**

### Installation in the open - damp and wet areas and rooms

#### Protection against condensate water

The more tightly sealed the equipment, for example junction boxes or distribution boards, the bigger the likelihood of condensation forming. This is especially the case at locations, where highly fluctuating temperatures are expected. These effects are intensified by the power loss generated in the enclosures. Owing to the differences in temperature, a difference also arises in the pressure conditions, which causes the enclosure to draw in air when the temperature changes. The next time the temperature increases, the humidity in this air condenses on the cold surface of the enclosure, for example on the cover. This process is only reversible to a limited extent, so the water accumulates in the enclosure. Since this effect occurs regularly, even daily to an extent, a considerable volume of water may accumulate internally. If this enclosure has an increased protection rating, it will no longer discharge this water with the result that its seal actually has a negative impact. Thus, damage occurs.

According to DIN VDE 0100-520, precautions must be taken with respect to drainage of water if water accumulates or condensation can occur within cable and conductor systems. Spelsberg junction boxes in the various product groups have break-out condensation openings on the rear of the enclosure or mounting surfaces. These should be opened in such a way that in the installed state they are on the bottom side of the enclosure and have a wall clearance of 2 mm, so that any condensation may drain off. This only applies under the condition that no increased demands are imposed with respect to protection against accidental contact or foreign bodies (> IP2X or dust protection).

If requirements for contact protection or foreign body protection are also imposed on the enclosure, for example IP3X, we recommend use of Spelsberg ventilation seals. These seals come in the size M20, are fitted in the corresponding cable inlet openings on the bottom side and the side surfaces and offer splash water protection up to IPX4 when properly installed. We recommend an installation that allows the so-called "chimney effect".

#### AK Air and BEL Air ventilation elements

The Air ventilation element prevents condensate water, while maintaining the high IP65 protection rating. Any condensate occurring is transported out of the enclosure immediately via air exchange. The continuous and high rate of air exchange allows the interior air to mix constantly with the environmental air and transports the moisture outwards. Air exchange also takes place in environments with almost constant air humidity and temperature, as the air in the interior of the enclosure heats up, e.g. due to the components.

Recommendation: At least one complete air exchange is provided per day via the BEL Air. With one set, this is achieved with an enclosure volume of up to 35 dm³. All enclosure parts, such as the seals, are permanently relieved of pressure through the constant pressure equalisation. The high air exchange rate guarantees a permanent exchange of the moist air with the surroundings. No appreciable pressure differences are required for this. However, with the pressure equalisation elements it is exactly these appreciable pressure differences that are required, at least temporarily, in order to achieve an air exchange. The Air ventilation elements therefore have a very large, open filter surface that guarantees a high air exchange without influencing the air flow. The constant pressure equalisation prevents pressure differences, thus ensuring that no mechanical forces can be exerted on the enclosure and seals.

#### **DIN EN 61439-1**

Section 8.2.2 of DIN EN 61439-1 concerns the protection against contact with live parts and the prevention of penetration of solid foreign objects and water. In addition, it is stated that closed switchgear assemblies must be protected from condensate inside the enclosure, without changing the type of protection.



#### Protection against plants and/or mould growth

The plastics used in electrical installation are organic materials. The risk of harm from plants, algae or mould must therefore be considered. According to DIN VDE 0100-520, 522.9.1, if experience or empirical evidence shows that plants and/or mould growth can cause damage, the cable and conductor system must be selected accordingly or special protective measures must be provided. Comment: A cable laying method that allows appropriate removal of such vegetation should be selected.

#### Notes for outdoor installation

The information on the type of protection and UV-resistance are often considered the only important aspects for outdoor installations. The protection rating tests carried out according to DIN EN 60529 are used as comparative tests and for classification of properties. The tests are limited to a few minutes and cannot emulate exposure to rain / snow or cleaning with water jets. In addition, the local conditions may differ so greatly that a general exposure test cannot be defined. However, in outdoor installations, other factors such as absolute temperature, frequency of temperature change, air humidity and chemical influences in particular play an important role. In addition to impairments through UV-effects, in outdoor installations damage is expected to arise predominantly as a result of chemical influences. So, the outside areas in the vicinity of filling stations, chemical facilities, landfill sites, compressors, sewerage treatment plants etc. should be subjected to particularly critical investigations beforehand. To increase the service life of the enclosure, it is advantageous to install the enclosure in an area that is protected from weather influences.

#### **EXPLANATION OF PICTOGRAMS**



#### Protection type

(IP-Code) according to DIN EN 60529 (VDE 0470-1)



#### **Protection class II**

Equipment with protective insulation according to DIN VDE 0100-410



#### c UL us

(Underwriters Laboratories) approved (American and Canadian approval).



1000\

Rated voltage

**Protection type** 

(indoor or outdoor use) protection against

windblown dust and rain, splash water, water jets and corrosion. Protection against damage due to external ice formation on the cabinet.

#### **DLG Focus Test** (in preparation)

for special innovations in machines and technical products - predominantly in agriculture and forestry applications.

for use in AC voltage systems, maximum

permissible nominal voltage of the electrical grid



#### **Protection level**

(IK Code) according to DIN EN 50102 (VDE 0470-100)



#### Rated voltage

for use in DC voltage systems, maximum permissible nominal voltage of the electrical grid

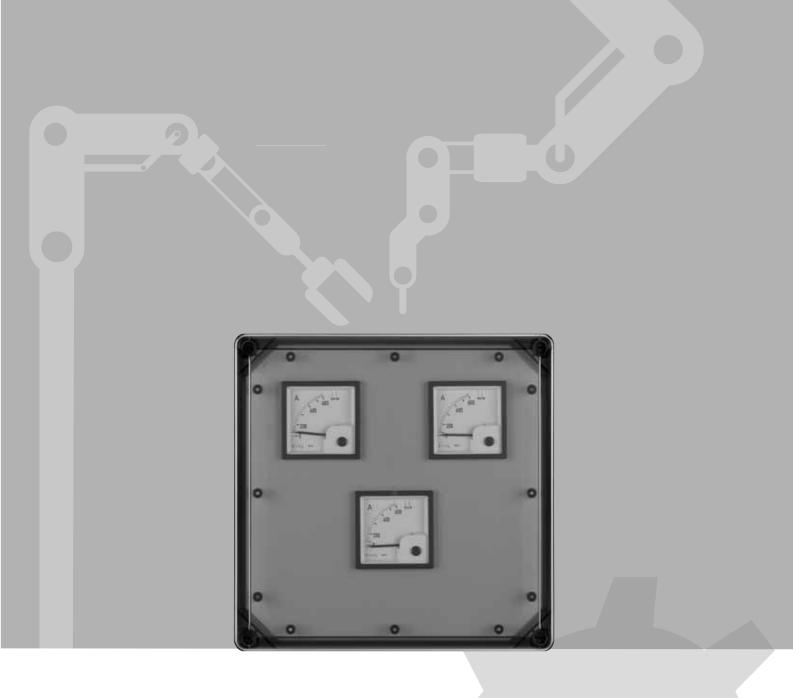


#### Halogen-free enclosure,

without halogens such as flourine, chlorine and bromine.



#### **Industrial Quality**



Your GEOS as requested! Now on www.spelsberg.com/configurator







#### Visit us online at:









www.facebook.com/spelsberg.de

www.twitter.com/spelsberg

www.xing.com/company/spelsberg

www.youtube.com/spelsberg

Günther Spelsberg GmbH + Co. KG

Headquarters

Im Gewerbepark 1, D-58579 Schalksmühle, Germany

Postfach 15 20, D-58571 Schalksmühle, Germany

Tel: +49 (0) 23 55 8 92-0 +49 (0) 23 55 8 92-299 Fax: E-mail: info@spelsberg.de Internet: www.spelsberg.de

Buttstädt factory

Vor dem Lohe 3, D-99628 Buttstädt, Germany Postfach 30, D-99627 Buttstädt, Germany +49 (0) 3 63 73 98-400 Tel: +49 (0) 3 63 73 98-499 Fax: